

Refreshed learning area

Christian Education Network Kāhui Ako















Refreshed learning area

Christian Education Network Kāhui Ako

Plan for the session:



ADVENTIST SCHOO











3.00pm Connect over kai
3.15pm Welcome & Karakia
3.20pm Whanaungatanga
3.30pm Purpose Statement activity
3.50pm Explore - Why, How, What Circles
4.15pm Connecting the old and the new
4.30pm Reflection

Refreshed learning area





Karakia Access from the CENCOL website

www.cencol.co.nz



Achievement Challenges • Resources

Newsletters About Us

Christian Education Network Community of Learning

Te Ropu Whakapono o Waitaha

Vision

To be a community of faith in which our pupils encounter Christ, excel in their learning and are equipped to serve.

Whakatauki E kore hoki te aho takitoru e motu wawe. A cord of three strands is not quickly broken (Eccl 4:12)

Username: cencolguest Password: Network

Refreshed learning area





Whanaungatanga

Do Practices

Te tūhono mā te whakawhiti kōrero Connecting through storytelling

Connecting through storytelling involves the creative processes to explore ideas in texts and to craft and share texts in all modes. The scope of the stories that we share and that others share with us can be very wide. It includes non-fiction and non-narrative texts in oral, written, visual or multimodal forms. Storytelling can be collaborative or individual, for sharing with others or for expressing oneself.

Refreshed learning area





<u>Link to</u> <u>explanation</u>

Whanaungatanga

Te tūhono mā te whakawhiti kōrero Connecting through storytelling

Telephone Pictionary



Refreshed learning area





Purpose Statement

In table groups, share the reading of the Purpose Statement (Page 4). Try each person reading a paragraph and then summarising it for your group.

Then discuss the following:

- Something that interested you
- Something that challenged you
- How does what you have read align with your current understanding of the English curriculum?

Each table share back to the larger group.

Refreshed learning area

Why, How, What ?

EXPLORE:

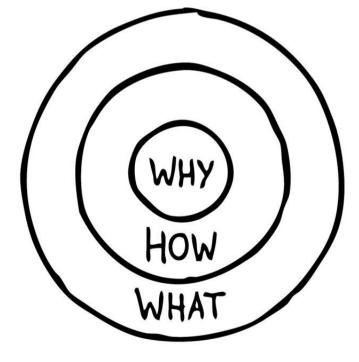


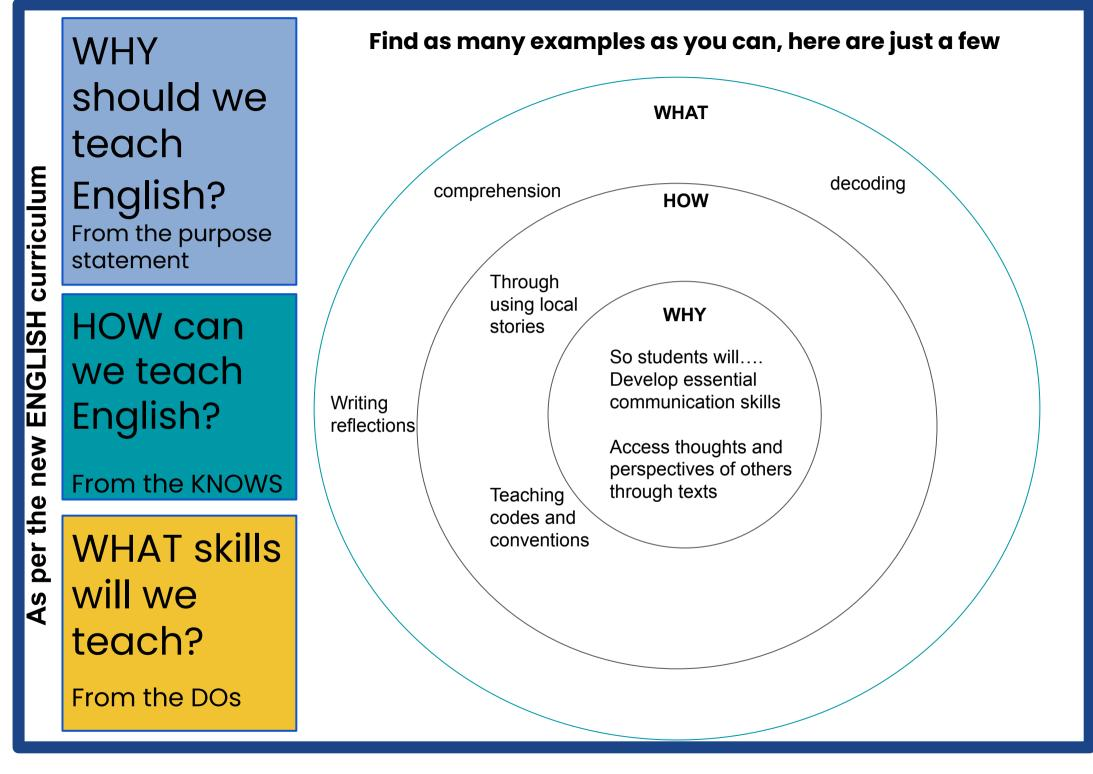
Using the "golden circle" idea, we will explore some of the why – how – what ideas in the English curriculum. For this exercise we will draw on

Purpose Statement → WHY

 $Know \rightarrow HOW$

 $Do \rightarrow WHAT$





Refreshed learning area



Why, How, What?


Using your circle, discuss with your group:

What resonated with you?

What "disconnects" did you feel?

What change do you see from 2007?

Refreshed learning area



Connecting the old and new

Using the text that you brought with you, locate where it fits in the UNDERSTAND and the KNOW for your Year level progressions.

When you taught from this text, what DOs did you cover?

What DOs could you teach out of this text and how would you do it?

Share your thoughts with your table.

Refreshed learning area





Reflection



3, 2,1 Reflection...

Things I have learnt.

Questions I still have.

Challenge I faced.